

36" REFRIGERATOR COLUMN WITH STAINLESS GLASS DOOR

TR-36REF-R/L-SG-A

TR-36REF-R-SG-A (Right hinged)

TR-36REF-L-SG-A (Left hinged)

FEATURES

- Balanced, forced-air refrigeration system enables proper airflow and even temperature throughout to keep food fresh.
- Industry exclusive, 300-series stainless steel interior and exterior.
- All stainless steel, beautifully crafted proud hinges pass True's rigorous one million door opening test.
- Beautifully crafted solid stainless steel door with 120° stayopen feature and ergonomically designed, robust, tubular handle.
- Commercially inspired lift-up grill on top of the unit with toe kick that complements the look of True's undercounter units.
- Ramp-up, showcase interior LED lighting provides amazing illumination throughout.
- Low-E, double pane, UV tinted glass.
- Intuitive True Precision® Control and readout provides digital accuracy and easy operation.

ORGANIZATION

- 3 adjustable/removable stainless steel encapsulated glass shelves.
- 1 fixed stainless steel encapsulated glass shelf.
- 3 full-extension, soft-close drawer bins with polycarbonate fronts and integrated handles.

BUILD YOUR TRUE

Customize your True with a variety of finish and hardware options at **true-residential.com/custom**.













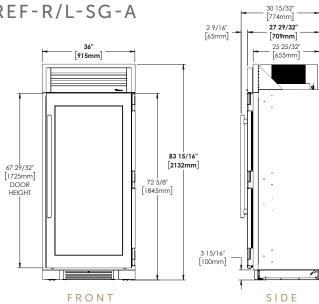
TR-36REF-R-SG-A

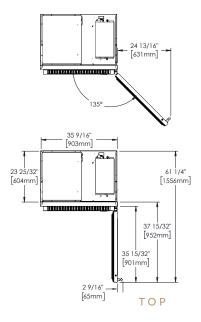
SPECIFICATIONS

Dimensions (w x h x d)	36" x 84" x 24"
Cutout Dimensions (w x h x d) Flush Opening Standard Opening	36¼" x 84¼" x 26" 35¾" x 84¼" x 24"
Capacity (cu. ft.)	24.7
Temperature Range	33°F to 42°F
Weight (Ibs.)	615
Voltage	115/60/1 (15/60/1 NEMA-5-15R
Amps	2
Annual Energy Consumption (kwh)	379
Power Cord Length (ft.)	9
Energy Star Rated	_



TR-36REF-R/L-SG-A





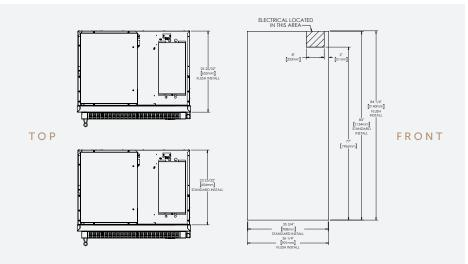
OPENING DIMENSIONS

FLUSH OPENING

WIDTH	HEIGHT	DEPTH
• • • • • • • • • • • • •		• • • • • • • • • • • • • • • • • • • •
361/4"	841/4"	26"
• • • • • • • • • • • • •		• • • • • • • • • • • • • • • • • • • •
CTANDADD	0050100	

STANDARD OPENING

WIDTH	HEIGHT	DEPTH
35¾"	841/4"	24"



MODEL OPTIONS

MODEL	FINISH	
TR-36REF-R-SG-A	Stainless glass door right-hinged	
• • • • • • • • • • • • • • • • • • • •	• • • • • • • • • • • • • • • • • • • •	
TR-36REF-L-SG-A	Stainless glass door left-hinged	

ACCESSORIES (OPTIONAL)

Joining kit	
• • • • • • • • • • • • • • • • • • • •	
Side panel(s)	
• • • • • • • • • • • • • • • • • • • •	
Full size anti-condensation pad	

WARRANTY

3 year full (parts & labor)

6 year sealed system (parts & labor)

7–12 year (parts only – sealed system on registered products)