

30" REFRIGERATOR COLUMN WITH SOLID STAINLESS STEEL DOOR

TR-30REF-R/L-SS-A

TR-30REF-R-SS-A (Right hinged)

TR-30REF-L-SS-A (Left hinged)

FEATURES

- Balanced, forced-air refrigeration system enables proper airflow and even temperature throughout to keep food fresh.
- Industry exclusive, 300-series stainless steel interior and exterior.
- All stainless steel, beautifully crafted proud hinges pass True's rigorous one million door opening test.
- Beautifully crafted solid stainless steel door with 120° stayopen feature and ergonomically designed, robust, tubular handle.
- Commercially inspired lift-up grill on top of the unit with toe kick that complements the look of True's undercounter units.
- Ramp-up, showcase interior LED lighting provides amazing illumination throughout.
- Intuitive True Precision® Control and readout provides digital accuracy and easy operation.

ORGANIZATION

- 3 adjustable/removable stainless steel encapsulated glass shelves.
- 1 fixed stainless steel encapsulated glass shelf.
- 3 full-extension, soft-close drawer bins with polycarbonate fronts and integrated handles.
- 3 adjustable/removable stainless steel door bins (solid door only).

BUILD YOUR TRUE

Customize your True with a variety of finish and hardware options at true-residential.com/custom.













TR-30REF-R-SS-A

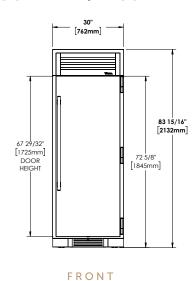
SPECIFICATIONS

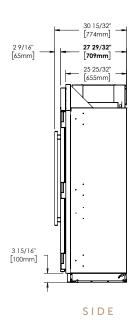
Dimensions (w x h x d)	30" x 84" x 24"
Cutout Dimensions (w x h x d) Flush Opening Standard Opening	30¼" x 84¼" x 26" 29¾" x 84" x 24"
Capacity (cu. ft.)	19.7
Temperature Range	33°F – 42°F
Weight (Ibs.)	545
	115/60/1 (15/60/1 NEMA-5-15R
Voltage	115/60/1 (NEMA-5-15R
Voltage Amps	115/60/1 NEMA-5-15R
Amps	2
Amps Annual Energy Consumption (kwh)	2 307

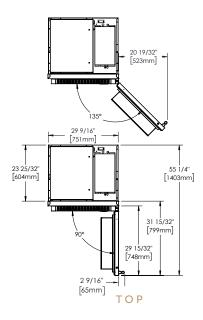


30" REFRIGERATOR COLUMN WITH SOLID STAINLESS STEEL DOOR

TR-30REF-R/L-SS-A





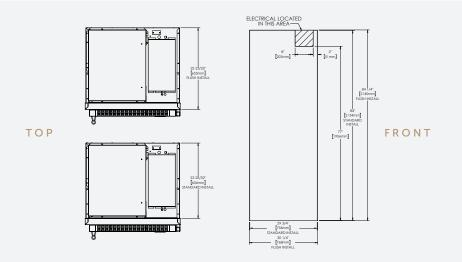


OPENING DIMENSIONS

FLUSH OPENING

WIDTH	HEIGHT	DEPTH
301/4"	841/4"	26"
STANDARD	OPENING	

WIDTH	HEIGHT	DEPTH
• • • • • • • • • • • • • • • • • • • •		
29¾"	84"	24"



MODEL OPTIONS

MODEL	FINISH
TR-30REF-R-SS-A	Stainless solid door right-hinged
TR-30REF-L-SS-A	Stainless solid door left-hinged

ACCESSORIES (OPTIONAL)

Joining kit	
Side panel(s)	
Full size anti-condensation pad	

WARRANTY

3 year full (parts & labor)

6 year sealed system (parts & labor)

 $7{-}12~{\rm year}$ (parts only — sealed system on registered products)

2001 East Terra Lane I O'Fallon, MO 63366-4434 In 636.240.2400 I f 636.272.7546 I true-residential.com I info@true-residential.com